ZANEEN®

MAGIQ 4 CELL RECESSED

base number

Color Finishes Reflector Finish
Temperature (Diamond) Options Options

1.To build a product code in our configurator select the specify button on the base model # product page

2. To build a manual product code on this datasheet choose from the options listed below in blue font and add the suffix to the base model #

GENERAL

Series: Magiq
Subseries: Magiq 4 Cell
Brand: Prolicht
Division: Architectural
Mounting Type: Recessed
Mounting Location: Ceiling
Subcategory: Downlight

Mounting Location: Ceiling Subcategory: Downlight **PHYSICAL** Shape: Rectangle Length (mm): 145 Length (in): 5 11/16 Width (mm): 45 Width (in): 1 3/4 Height (mm): 64 Height (in): 2 1/2 Ceiling Thickness (mm): 10 / 12.5 / 15 / 25 / 30 Ceiling Thickness (in): 3/8 or 1/2 or 9/16 or 1 or 1 3/16 Min. Recessing Depth (mm): 100 Min. Recessing Depth (in): 3 15/16 Light Distribution: Downlight Weight (kg): 0.265 Weight (lbs): 0.58

Fixture Finish: SSR / BKV / CWI / CRY / HAB / UFT / ITA / RUA / FTG / MYG / LOD / PUS / FRO / FUP / KIA / POP / BLS / SPG / MEY / GOH / GUM / CHC / COM / ABZ / JAG / OBR / MOS / ROR

Holder Finish: WHI / BLK

Fixture Material: Aluminum Die Cast

Cut-out Measurements: 138mm / 5 7/16" x 38mm / 1 1/2"

ELECTRICAL

Lamp Type: LED (Zhaga Standard)

Input Wattage (W): 14.3

Total Output Wattage (W): 13.3

Dimming: Tri-Mode (Non-Dimming and Phase Dimming (120Vac only)

and 0-10V Dimming)

Driver Included: No

Driver Location: Remote

Driver Type: Constant Current - Universal

Driver Class: Class 2

Input Voltage (V): 120 - 277

Constant Current (MA): 1050

Upon Request: Lutron

LED

Number of LEDs: 4

Color Temperature (°K): 2700 / 3000 / 3500 / 4000

Max. Delivered Lumen (lm): Max 781 / 843 / 860 / 878

Nominal Lumen (lm): 880 / 954 / 970 / 990

CRI: >90 CRI

Lamp Life (hrs): 50000

OPTICAL

Reflector°: 8 / 14 / 34

RATINGS AND CERTIFICATIONS

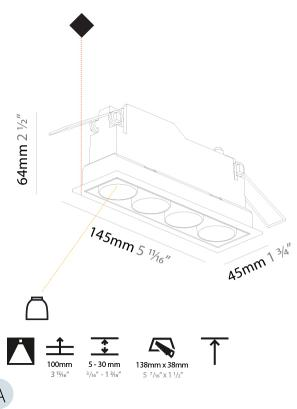
Certified By: CSA Certified to UL and CSA Standards

IP rating: IP20

Zaneen Group Inc. © 2024, T 1800-388-3382, F 416-247-9319, www.zaneen.com

PROJECT
TYPE
SPECIFIER
QUANTITY
DATE



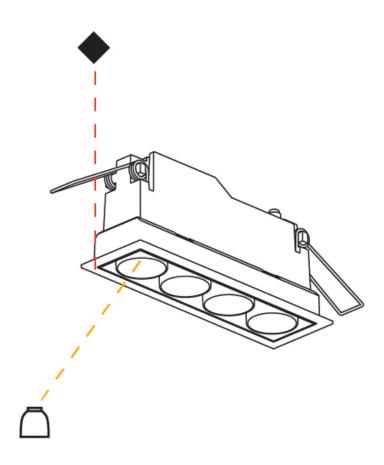




MAGIQ 4 CELL RECESSED

A35142-

PROJECT	
TYPE	
SPECIFIER	
QUANTITY	
DATE	





ZANEEN

MAGIQ 4 CELL KORONA RECESSED

A35148		-	-	-	-	
base number	Color Temperature	Finishes (Diamond)	Finishes (Triangle)	Reflector Options	Finish Options	

1.To build a product code in our configurator select the specify button on the base model # product page

2. To build a manual product code on this datasheet choose from the options listed below in blue font and add the suffix to the base model #

GENERAL

Series: Magiq	
Subseries: Magiq 4 Cell Korona	
Brand: Prolicht	
Division: Architectural	
Mounting Type: Recessed	
Mounting Location: Ceiling	
Subcategory: Downlight	

Mounting Location: Ceiling Subcategory: Downlight PHYSICAL Shape: Rectangle Length (mm): 145 Length (in): 5 11/16 Width (mm): 45 Width (in): 1 31/4 Height (in): 2 1/2 Ceiling Thickness (mm): 5 - 30 Min. Recessing Depth (in): 3 15/16 Light Distribution: Downlight	Mounting Type: Recessed	
PHYSICAL Shape: Rectangle Length (mm): 145 Length (in): 5 11/16 Width (mm): 45 Width (in): 1 3/4 Height (mm): 64 Height (in): 2 1/2 Ceiling Thickness (mm): 5 - 30 Min. Recessing Depth (mm): 100 Min. Recessing Depth (in): 3 15/16 Light Distribution: Downlight	Mounting Location: Ceiling	
Shape: Rectangle Length (mm): 145 Length (in): 5 ¹¹ / ₁₆ Width (mm): 45 Width (in): 1 ³ / ₄ Height (mm): 64 Height (in): 2 ¹ / ₂ Ceiling Thickness (mm): 5 - 30 Min. Recessing Depth (mm): 100 Min. Recessing Depth (in): 3 ¹⁵ / ₁₆ Light Distribution: Downlight	Subcategory: Downlight	
Length (mm): 145 Length (in): $5^{11}/_{16}$ Width (mm): 45 Width (in): $1^{3}/_{4}$ Height (mm): 64 Height (in): $2^{1}/_{2}$ Ceiling Thickness (mm): $5-30$ Min. Recessing Depth (mm): 100 Min. Recessing Depth (in): $3^{15}/_{16}$ Light Distribution: Downlight	PHYSICAL	
Length (in): $5^{11}/_{16}$ Width (mm): 45 Width (in): $1^{3}/_{4}$ Height (mm): 64 Height (in): $2^{11}/_{2}$ Ceiling Thickness (mm): $5-30$ Min. Recessing Depth (mm): 100 Min. Recessing Depth (in): $3^{15}/_{16}$ Light Distribution: Downlight	Shape: Rectangle	
Width (mm): 45 Width (in): 1 ³ / ₄ Height (mm): 64 Height (in): 2 ¹ / ₂ Ceiling Thickness (mm): 5 - 30 Min. Recessing Depth (mm): 100 Min. Recessing Depth (in): 3 ¹⁵ / ₁₆ Light Distribution: Downlight	Length (mm): 145	
Width (in): 1 $\frac{3}{4}$ Height (mm): 64 Height (in): 2 $\frac{1}{2}$ Ceiling Thickness (mm): 5 - 30 Min. Recessing Depth (mm): 100 Min. Recessing Depth (in): 3 $\frac{15}{16}$ Light Distribution: Downlight	Length (in): 5 11/16	
Height (mm): 64 Height (in): 2 ½ Ceiling Thickness (mm): 5 - 30 Min. Recessing Depth (mm): 100 Min. Recessing Depth (in): 3 ½ Light Distribution: Downlight	Width (mm): 45	
Height (in): 2 ½ Ceiling Thickness (mm): 5 - 30 Min. Recessing Depth (mm): 100 Min. Recessing Depth (in): 3 ½ Light Distribution: Downlight	Width (in): 1 ³ / ₄	
Ceiling Thickness (mm): 5 - 30 Min. Recessing Depth (mm): 100 Min. Recessing Depth (in): 3 ¹⁵ / ₁₆ Light Distribution: Downlight	Height (mm): 64	
Min. Recessing Depth (mm): 100 Min. Recessing Depth (in): 3 15/16 Light Distribution: Downlight	Height (in): 2 ½	
Min. Recessing Depth (in): 3 ¹⁵ / ₁₆ Light Distribution: Downlight	Ceiling Thickness (mm): 5 - 30	
Light Distribution: Downlight	Min. Recessing Depth (mm): 100	
	Min. Recessing Depth (in): 3 15/16	
First are Finish CCD / DIOL / CNV / CDV / HAD / HET / ITA / DHA / FTC / NVC	Light Distribution: Downlight	
LOD / PUS / FRO / FUP / KIA / POP / BLS / SPG / MEY / GOH / GUM / CHC /	Fixture Finish: SSR / BKV / CWI / CRY / HAB / UFT / ITA / RUA / FTG / M LOD / PUS / FRO / FUP / KIA / POP / BLS / SPG / MEY / GOH / GUM / CH	,

Holder Finish: WHI / BLK

COM / ABZ / JAG / OBR / MOS / ROR Fixture Material: Aluminum Die Cast

Cut-out Measurements: 138mm / 5 7/16" x 38mm / 1 1/2"

ELECTRICAL

Lamp Type: LED (Zhaga Standard)

Input Wattage (W): 14.3

Total Output Wattage (W): 13.3

Dimming: Tri-Mode (Non-Dimming and Phase Dimming (120Vac only)

and 0-10V Dimming)

Driver Included: No

Driver Location: Remote

Driver Type: Constant Current - Universal

Driver Class: Class 2

Input Voltage (V): 120 - 277

Constant Current (MA): 1050

LED

Number of LEDs: 4

Color Temperature (°K): 2700 / 3000 / 3500 / 4000

Max. Delivered Lumen (lm): Max 880

Nominal Lumen (lm): 880/950/970/990

CRI: >90 CRI

Lamp Life (hrs): 50000

OPTICAL


Reflector°: 8 / 14 / 34

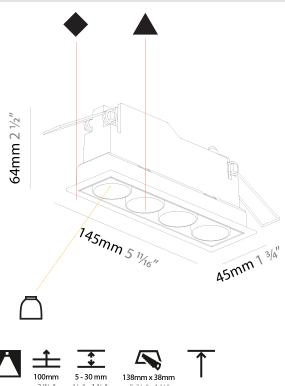
RATINGS AND CERTIFICATIONS

Certified By: CSA Certified to UL and CSA Standards

IP rating: IP20

PROJECT	
ТҮРЕ	
SPECIFIER	
QUANTITY	
DATE	











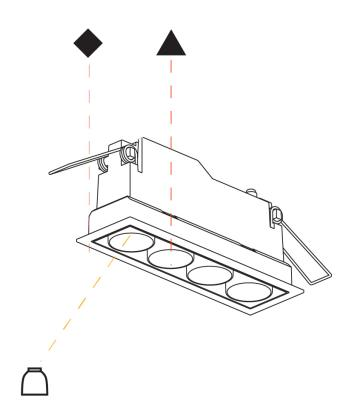




MAGIQ 4 CELL KORONA RECESSED

A35148-

PROJECT
ГҮРЕ
SPECIFIER
QUANTITY
DATE







MAGIQ

COLOR FINISH CHART

	PROJECT
	ТҮРЕ
	SPECIFIER
	QUANTITY
	DATE

Fixture Finish



Holder Finish









MAGIQ

PROJECT
TYPE
SPECIFIER
QUANTITY
DATE

LEGEND

	floor-mounted	¥	pivotable	*	special LED (upon request) RGB, RGBW, tunable, gold+, meat+, art+, fashion+
Ť	wall and ceiling: recessed and surface mounted	` ئ	rotating		warm dim / natural dimming LED
		V.	3		0
1	ceiling-mounted and wall-mounted	Œ	illuminate tilted	0	rechargeable battery powered
\rightarrow	wall-mounted	Y	color of suspension cable	71400	fixture with natural vivid LED (upon request)
Y	omni-directional light distribution	↓	length of suspension cable	CRI	color rendering index
À	direct light distribution	Δ	reflector degree selection	(°K)	color temperature
	direct/indirect light distribution	s s	super spot	LM	lumen (luminous flux)
Y	indirect light distribution	*	lens	₩)	efficacy (lumens per watt)
	asymmetric light distribution	8	lens pack	UGR	Unified Glare Rating (UGR) range from 5-40
X	aura light distribution	0	shine ring	*	marine grade (AISI 316 stainless steel)
R	round wall or ceiling cut-out	0	integrated shine ring with diffuser	30	walk on
\Box	square wall or ceiling cut-out		free individual colors 01-29	9	drive on
4	the supplied jig specifies the cutout dimensions	C	individual colors: 00 (free of charge), 01-25 (extra charge)	OSC	Dark Sky Compliance
d **	minimum distance (meters) lamp - object	♦	luminaire part to be colored (F1)	Ġ	Americans with Disabilities Act (less than 4" off the wall located between 27"-84" from floor)
$\hat{\pm}$	recessed depth		luminaire part to be colored (F2)		lamp protected against explosion
<u></u>	ceiling thickness in mm		luminaire part to be colored (F3)		blown glass using traditional methods by master glass blower
1	ceiling thickness selection		luminaire part to be colored (F4)	♦ ®	acoustic material
	dimmable DP (phase), DV (0-10V), DD (dali), DS (step-dim)	•	luminaire part to be colored (F5)		protection class I, protection insulation
C.S.	included or excluded LED driver/transformer/ control gear		color of 3-circuit adaptor		protection class II, protection insulation
8	separately switchable	\odot	indirect diffuser	. @	ETL Certified to UL and CSA Standards
•	sensor	0	direct diffuser	. (A)	UL Certified to UL and CSA Standards
	remote control	0	ball-proof (upon request)	(II)	CSA Certified to UL and CSA Standards
9	available upon request	9	accessory	\mathbf{Z}	Certified for North American Standards

IP RATING

IP20	protected against ingress of solid bodies greater than 12.5mm (finger)
IP33	protected against ingress of solid bodies greater than 2.5mm protected against sprays of water up to 60 degrees from the vertical (rain)
IP40	protected against ingress of solid bodies greater than 1mm (wire) no protection against the ingress of moisture
IP43	protected against ingress of solid bodies greater than 1mm (wire) protected against sprays of water up to 60 degrees from the vertical (rain)
IP44	protected against ingress of solid bodies greater than 1mm (wire) protected against water splashed from all directions
IP54	protected against limited ingress of dust (wet rooms/covered outdoor areas) protected against water splashed from all directions
IP65	protected against ingress of dust protected against jets of water
IP66	protected against ingress of dust protected against powerful jets of water or heavy seas
IP67	protected against ingress of dust protected against immersion of water between 15cm - 1m for 30 minutes
IP68	protected against ingress of dust protected against immersion of water under pressure for long periods

IK RATING

above the surface)

IK02	above the surface)
IK03	protected against 0.35 joules impact (equivalent to 0.25kg mass dropped from 140mm above the surface)
IK04	protected against 0.5 joules impact (equivalent to 0.25kg mass dropped from 200mm above the surface)
IK05	protected against 0.7 joules impact (equivalent to 0.25kg mass dropped from 280mm above the surface)
IK06	protected against 1 joules impact (equivalent to 0.25kg mass dropped from 400mm above the surface)
IK07	protected against 2 joules impact (equivalent to 0.5kg mass dropped from 400mm above the surface) $$
IK08	protected against 5 joules impact (equivalent to 1.7kg mass dropped from 300mm above the surface)
IK09	protected against 10 joules impact (equivalent to 5.0kg mass dropped from 200mm above the surface)

protected against 20 joules impact (equivalent to 5.0kg mass dropped from 400mm above the surface)

protected against 0.14 joules impact (equivalent to 0.25kg mass dropped from 56mm

protected against 0.2 joules impact (equivalent to 0.25kg mass dropped from 80mm